EasyLED Technology



EasyLED Round Flat BO 11 S L70 147,000 Hours









NEW Soft Shine Low Glare White Cone Reflector Daytime View Nighttime View

(Dome Top Shown for Visual Concept)









Glass

LED Cone Reflector Shown with Glare Shield

Louvers







Shown with "S3" Sensor



Shown with GFCI

to replace HID lighting systems up to 100w MH or HPS. These fixtures are ideal for retail centers, industrial parks, schools and universities, public transit and airports, office buildings and medical facilities.

The Jemm EasyLED Bollards with choice of optics and lenses are designed

Specifications and Features:

Housing:

Extruded Aluminum Housing with Flush Mounting Base & Vandal-Resistant Screws, Flat Top, Internal Ballast Tray for Easy Maintenance. Bollards Can Be Cut to Custom Lengths

Listing & Ratings:CSA: Listed for Wet Locations, ANSI/UL 1598, 8750; IP65 Sealed LED Compartment.

Textured Architectural Bronze or Black Powdercoat Finish Over a Chromate Conversion Coating. Custom Colors Available Upon Request.

Clear Prismatic Borosilicate Glass Refractor, Specially Designed Cone Reflector or Internal Louvers

Clear UV-Stabilized Polycarbonate Vandal-Resistant Lens or SoftLED LumaLens UV-Stabilized Polycarbonate Opal Vandal-Resistant Lens

Mounting Options:

Mounting Kit with 8" Zinc-Plated Anchor Bolts, Included.

EasyLED LED:

Aluminum Boards

Wattage:

Array: 10w, System: 11.3w; (50w HID Equivalent) Array: 14.5w, System: 17w; (70w HID Equivalent) Array: 22w, System: 23.8w; (100w HID Equivalent)

Electronic Driver, 120-277V, 50/60Hz or 347V, 50/60Hz (15w Only); Less Than 20% THD and PF>0.90. Standard Internal Surge Protection 2kV. 0-10V Dimming Standard for a Dimming Range of 100% to 10%; Dimming Source Current is 150 Microamps.

Controls:

Fixtures Ordered with Factory-Installed Motion Sensor Controls are Internally Wired for Switching and/or 1-10V Dimming Within the Housing. Remote Direct Wired Interface of 1-10V Dimming is Not Implied and May Not Be Available, Please Consult Factory. Fixtures are Tested with LEPG Controls and May Not Function Properly With Controls Supplied By Others. Fixtures are NOT Designed for Use with Line Voltage Dimmers.

Warranty:

5-Year Warranty for -40°C to +40°C Environment.

See Page 4 for Projected Lumen Maintenance Table.

Dimensions Diameter (D) 7" (178mm) Height (A) 41%" (1,057mm)

Project Information:	
Project Name:	Fixture Type:
Complete Catalog #:	Date:
Comments:	

Certification & Listings:







Specifications subject to change without notice.

Rev. 021721



Order Information Example:		BFRF15U5KZ36SF						
Model	Optics	Wattage	Driver	сст	Lens	Color	Height	Options
BFRW=Round Flat Top Bollard with Soft Shine Low Glare White Cone Reflector BFR=Round Flat Top Bollard with LED Cone Reflector BFG=Round Flat Top Bollard with Glass BFL=Round Flat Top Bollard with Louvers	C=Type III* F=Wide Beam Spread * BOFRWQ, BOFRLQ & BOFGQ only	1X10=10w 1X15=15w 1X22=22w	U=120-277V C=347V* *15w Model Only	3K =3000K 4K =4000K 5K =5000K	(Leave Blank)= Clear Lens L=SoftLED LumaLens Opal UV-Stabilized Polycarbonate Array Lens* *Type V White Cone Reflector Only	Z=Bronze B=Black C=Custom (Consult Factory)	(Leave Blank)= 42" Standard Height 36=36" Height 30=30" Height	SF=Single Fuse* DF=Double Fuse* SP=Surge Protection GF1=GFCI Outlet, 15A, 120V GSB=180° Glare Shield, Black GSZ=180° Glare Shield, Bronze GSC=180° Glare Shield, Custom Color (Consult Factory) S3=Microwave Sensor with Dimming & Remote Programming, 120-277V Only. See P17121 Spec. Page for Details. BU=Battery Backup, 90 Minutes* *120-277V Models Only.

Accessories & Replacement Parts:

Mounting Accessories (Order Separately, Field Installed)					
BOLAN4	Mounting Kit, Includes Bracket & Three (3) 4" Zinc-Plated Anchor Bolts				
BOLAN8	Mounting Kit, Includes Bracket & Three (3) 8" Zinc-Plated Anchor Bolts				
BOLAN12	Mounting Kit, Includes Bracket & Three (3) 12" Zinc-Plated Anchor Bolts				

Mounting Kit, Includes Bracket & Three (3) 15" Zinc-Plated Anchor Bolts BOLAN15

Bollard Retrofit Base Kit Adapts New Bollards to Most Existing Bolt Patterns. Fits all LEPG Bollards. Die Cast with Powdercoat Finish, Hardware Included, 11½" Dia, x 1½" H

*Specify Color: Z=Bronze, B=Black, C=Custom (Consult Factory)





*Shown Mounted

Accessories (Order Separately, Field Installed)

Remote Programming Tool for P17121 P17122



P17122

Replacement Parts (Order Separately, Field Installed)

P17121	Internal Microwave Sensor with Dimming & Remote
	Programming, 120-277V Only. See P17121 Spec. Page
	for Dataila

Replacement Round UV-Stabilized Polycarbonate Vandal-Resistant Lens BOLPC

BOLPCLL Replacement SoftLED LumaLens Opal UV-Stabilized Polycarbonate Array Lens

BORBASE* Die Cast Base Plate with Powdercoat Finish Over a

Adapter Plate with Gaskets for Outlet Boxes, Fits LEPG BOADP1 Round Bollards. Die Cast with Bronze Powdercoat Finish.

*Specify Color: Z=Bronze, B=Black, C=Custom (Consult Factory)

For Replacement Battery Backup, see the LEPG LED Battery Backup Specification Sheet.





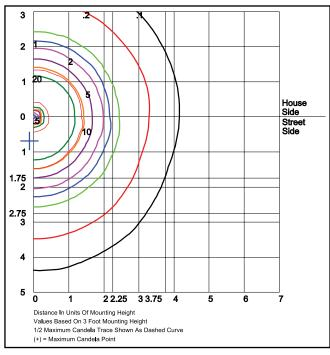




BOLPCLL

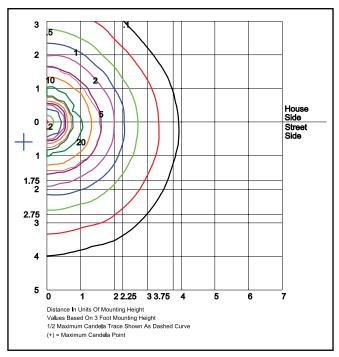


Photometric Data

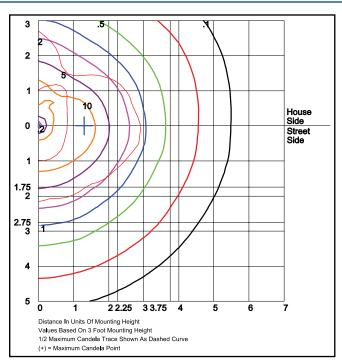


BFRW22U5K & BFRF22U5K

Type VGrid in feet, Mounting Height = 3 ft.

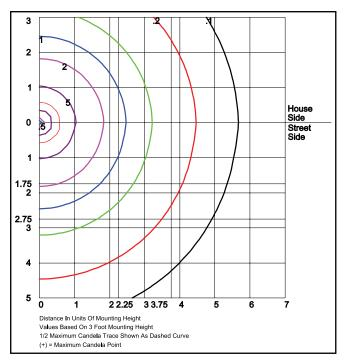


BFLF22U5K Type VGrid in feet, Mounting Height = 3 ft.



BFGC22U5K

Type IIIGrid in feet, Mounting Height = 3 ft.



BFRWF22U5KL LumaLens Type V Grid in feet, Mounting Height = 3 ft.

Specifications subject to change without notice.



Photometric Performance

	Wattage (Catalog Logic)	10W (1X10)	15W (1X15)	20W (1X22)	
	Input Watts	11.3W	15.9W	23.8W	
Optic	ССТ	Delivered Lumens			
	3000K	738	1,033	1,549	
BFRWF & BFRF Cone Reflector	4000K	800	1,120	1,680	
C=Type III Optic	5000K	834	1,167	1,750	
	BUG Rating	B0-U2-G1	B1-U3-G1	B1-U3-G1	
	3000K	1,037	1,452	2,178	
BFRWF & BFRF Cone Reflector	4000K	1,125	1,575	2,362	
F=Type V Optic	5000K	1,172	1,641	2,461	
	BUG Rating	B1-U3-G1	B1-U3-G1	B1-U3-G1	
	3000K	787	1,101	1,652	
BFGC Glass	4000K	853	1,195	1,792	
C=Type III Optic	5000K	889	1,245	1,867	
	BUG Rating	B1-U3-G1	B1-U3-G1	B1-U3-G1	
	3000K	768	1,076	1,613	
BFGF Glass	4000K	833	1,167	1,750	
F=Type V Optic	5000K	868	1,215	1,823	
	BUG Rating	B1-U3-G1	B1-U3-G1	B1-U3-G1	
	3000K	531	744	1,116	
BFL Louvers	4000K	576	807	1,211	
F=Type V Optic Only	5000K	600	841	1,261	
	BUG Rating	B0-U2-G0	B1-U2-G1	B1-U3-G1	

Projected Lumen Maintenance

Data shown for 5000 CC	г		Compare to MH			
TM-21-11	Input Watts	Initial	25,000 Hrs	50,000 Hrs	100,000 Hrs	Calculated LED Life
L70 Lumen Maintenance @ 25°C / 77°F	and including 24w	1.00	0.95	0.90	0.80	147,000
L70 Lumen Maintenance @ 50°C / 122°F		1.00	0.89	0.78	0.55	67,000
L80 Lumen Maintenance @ 40°C / 104°F		1.00	0.92	0.85	0.70	66,000

NOTES

- 1. Projected per IESNA TM-21-11. Data references the extrapolated performance projections for the 116mA base model in a 25°C ambient, based on 10,000 hours of LED testing per IESNA LM-80-08.
- 2. Compare to MH box indicates suggested Light Loss Factor (LLF) to be used when comparing to Metal Halide (MH) systems.